

assembly instructions

customerservice@bdiusa.com

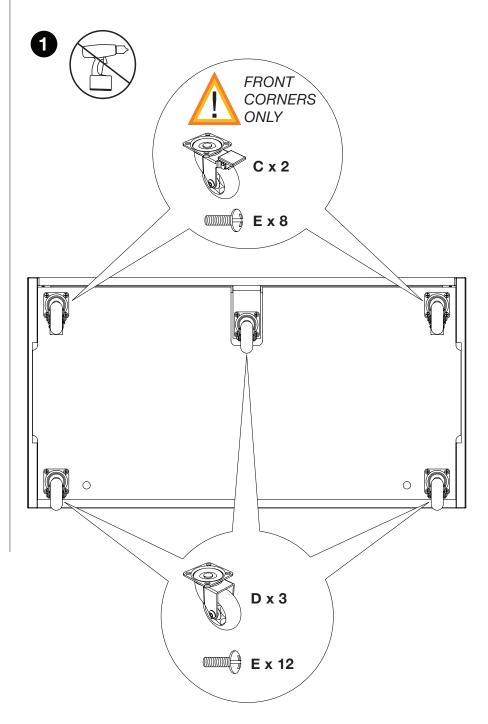
Placement and Maintenance

Modica™ Office furniture is designed for indoor use on level floors. Clean steel parts and wood veneer with a moist cloth.

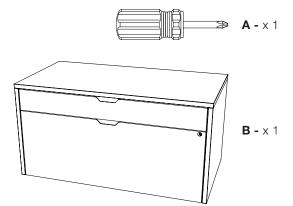
bdiusa.com

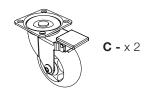
Unpack and Identify

Unpack and identify the components at left. Note that some components are shipped inside the cabinet. The assembly workspace should be a non-marring surface such as carpet. For missing hardware pieces, please contact BDI Customer Service at customerservice@ bdiusa.com. For all other concerns, please contact your BDI Retailer.



















2

Legal File Folders can be installed in the lateral drawers front-to-back without installing File Bars. If users wish to install Letter or A4 File Folders front to back, install **Large File Bracket (F)** by lowering bracket onto drawer sides (see Fig. 2.1).

If users wish to install File Folders side to side, install **Small File Brackets (G)** by lowering brackets onto drawer front and back (see Fig. 2.2).

